

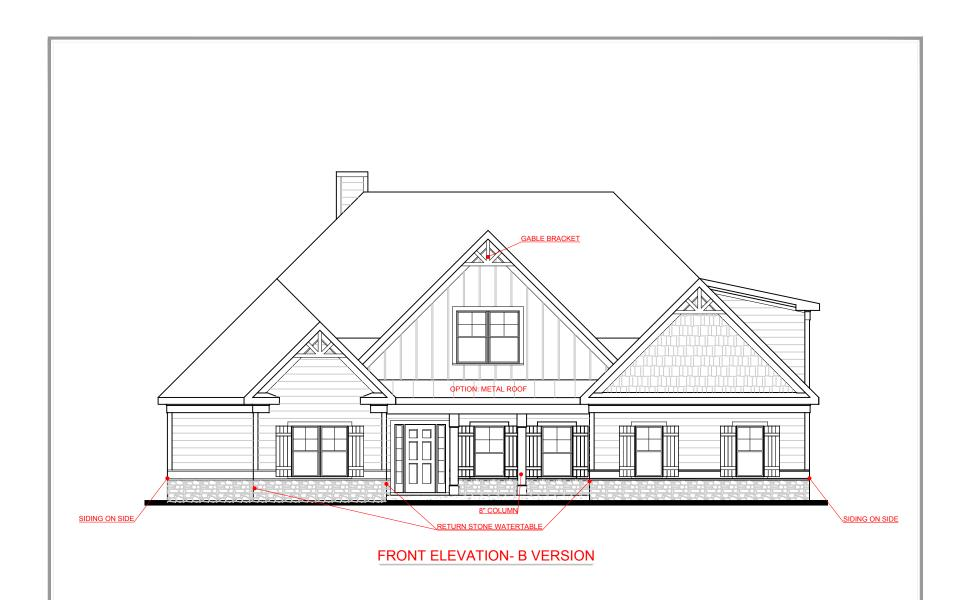
FRONT ELEVATION- A VERSION





SQUARE FOOTAGE:

FIRST FLOOR: 2,451 SECOND FLOOR: 1,109 TOTAL: 3,560







SQUARE FOOTAGE:

2,451

1,109

3,560

FIRST FLOOR: SECOND FLOOR: TOTAL:

"THE DRAWING(S) ON THIS PAGE ARE A GRAPHICAL REPRESENTATION ONLY. PLEASE CONSULT YOUR AGE FOR SPECIFIC INFORMATION REGARDING THIS FLOOR PLAN. THE DESIGN OF THE FLOOR PLAN REPRESENTEI

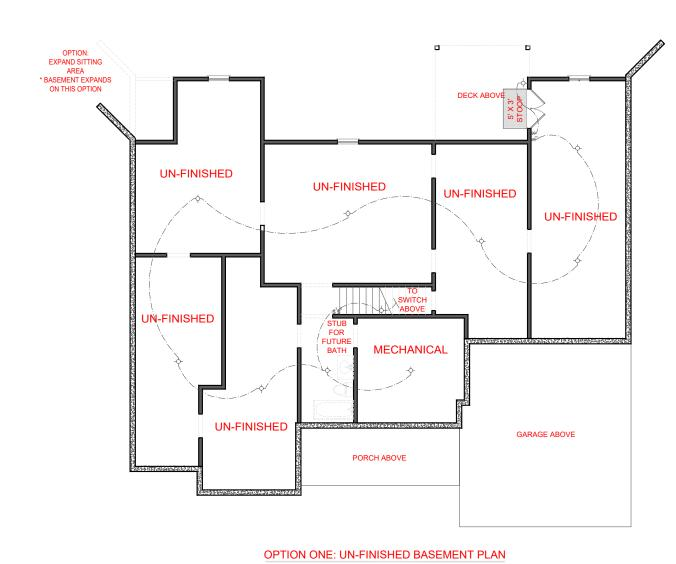






SQUARE FOOTAGE:

FIRST FLOOR: 2,451 SECOND FLOOR: 1,109 TOTAL: 3,560



ELECTRICAL LEGEND

CEILING LIGHT FIXTURE

WALL LIGHT FIXTURE

 \odot 7" LED DISK

10" LED DISK



FLOOD LIGHT FIXTURE

DUPLEX FLOOR OUTLET

TELEPHONE

NETWORK/CABLE

SWITCH

3-WAY SWITCH

4-WAY SWITCH

MOTION SENSOR SWITCH

EXHAUST FAN

EXHAUST FAN/LIGHT

SCONCE LIGHT FIXTURE

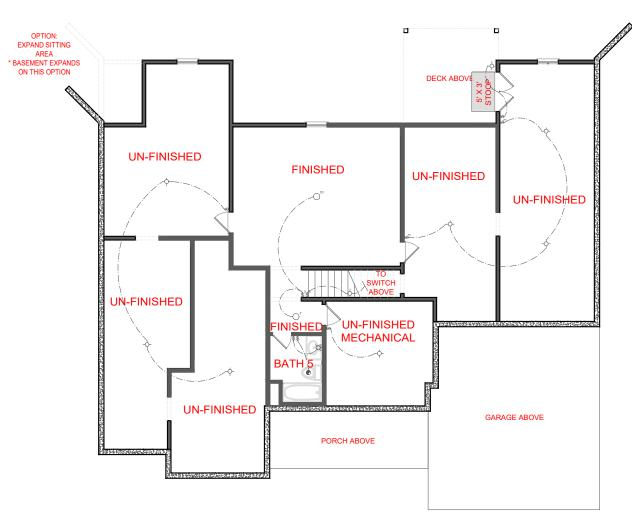




SQUARE FOOTAGE:

FIRST FLOOR: 2,451 SECOND FLOOR: 1,109

3,560



OPTION TWO: PARTIALLY FINISHED BASEMENT PLAN 529 SQ. FT. FINISHED

ELECTRICAL LEGEND

- ☆ CEILING LIGHT FIXTURE
 - WALL LIGHT FIXTURE
- O⁷ 7" LED DISK
- 10" LED DISK



- FLOOD LIGHT FIXTURE
- DUPLEX FLOOR OUTLET
- TELEPHONE
- √ NETWORK/CABLE
- \$ SWITCH
- \$3 3-WAY SWITCH
- \$ 4-WAY SWITCH
- MOTION SENSOR SWITCH
- EXHAUST FAN
- EXHAUST FAN/LIGHT
- 20010511017507



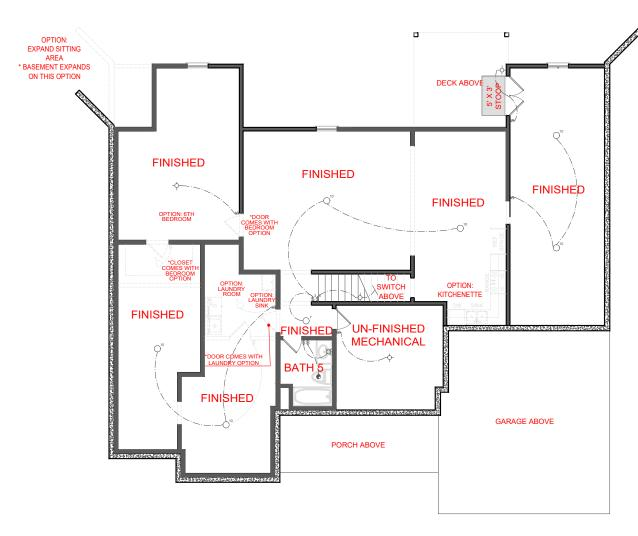




SQUARE FOOTAGE:

FIRST FLOOR: 2,451 SECOND FLOOR: 1,109

AL: 3,560



OPTION THREE: FINISHED BASEMENT PLAN



ELECTRICAL LEGEND

CEILING LIGHT FIXTURE

WALL LIGHT FIXTURE

⊙′ 7" LED DISK

10" LED DISK



FLOOD LIGHT FIXTURE

DUPLEX FLOOR OUTLET

TELEPHONE

4 NETWORK/CABLE

SWITCH

3-WAY SWITCH

4-WAY SWITCH

MOTION SENSOR SWITCH

EXHAUST FAN

EXHAUST FAN/LIGHT

SCONCE LIGHT FIXTURE

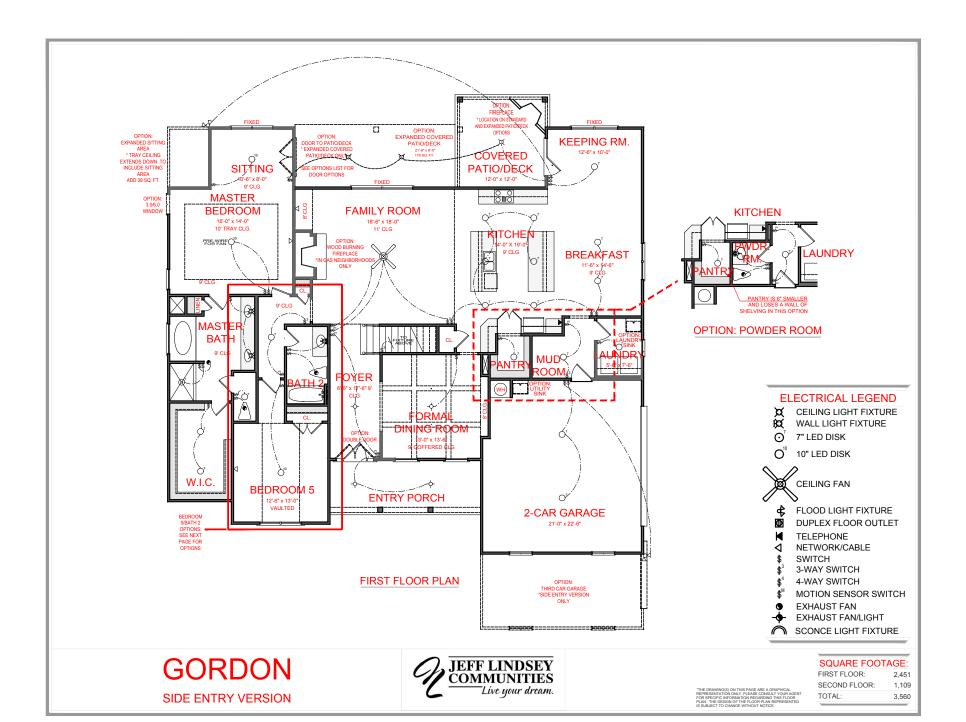


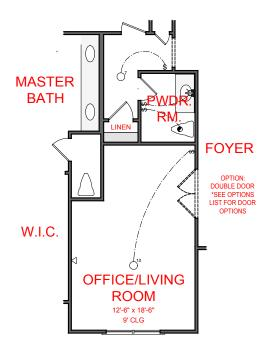


SQUARE FOOTAGE:

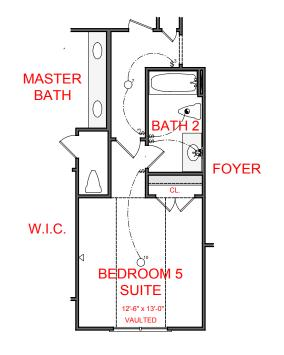
FIRST FLOOR: 2,451 SECOND FLOOR: 1,109

3,560





OPTION: OFFICE/LIVING ROOM



OPTION: BEDROOM 5 SUITE

*THIS OPTION INCLUDES THE POWDER ROOM

ELECTRICAL LEGEND

- ★ CEILING LIGHT FIXTURE
- WALL LIGHT FIXTURE
- O⁷ 7" LED DISK
- O 10" LED DISK



- **♦** FLOOD LIGHT FIXTURE
- DUPLEX FLOOR OUTLET
- **▼** TELEPHONE
- ◀ NETWORK/CABLE
- \$ SWITCH
- \$3 3-WAY SWITCH
- 4-WAY SWITCH
- \$[™] MOTION SENSOR SWITCH
- EXHAUST FAN
- EXHAUST FAN/LIGHT





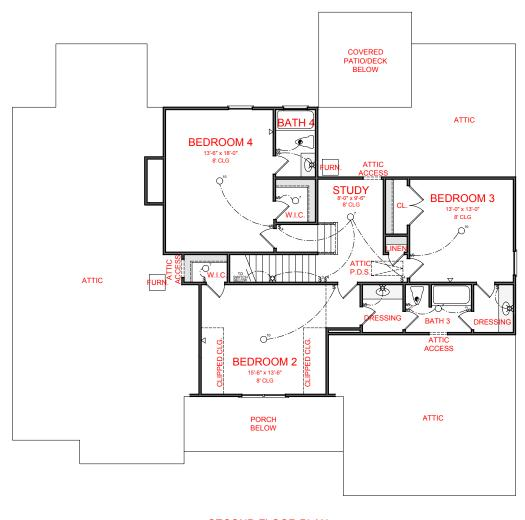


SQUARE FOOTAGE:

FIRST FLOOR: SECOND FLOO

SECOND FLOOR: 1,109 TOTAL: 3,560

2,451



SECOND FLOOR PLAN

ELECTRICAL LEGEND

- CEILING LIGHT FIXTURE
- WALL LIGHT FIXTURE
- O 7" LED DISK
- O[™] 10" LED DISK



CEILING FAN

- FLOOD LIGHT FIXTURE
- DUPLEX FLOOR OUTLET
- TELEPHONE
- NETWORK/CABLE
- \$ SWITCH
- \$ 3-WAY SWITCH
- \$ 4-WAY SWITCH
- \$ MOTION SENSOR SWITCH
- EXHAUST FAN
- EXHAUST FAN/LIGHT
- SCONCE LIGHT FIXTURE





SQUARE FOOTAGE:

FIRST FLOOR: 2,451 SECOND FLOOR: 1,109

TOTAL: 3,560